**Penmanship Practice:** 

# CURSIVE



Leanning to SINNE. beem so fum!



#### **Table of Contents**

#### **Penmanship Practice: Cursive**

Cursive A

Cursive B

Cursive C

Cursive D

Cursive E

Cursive F

G is for Giraffe

Cursive H

Cursive I

Cursive J

Cursive K

Cursive L

Cursive M

Cursive N

Cursive O

Cursive P

Cursive Q

Cursive R

Cursive S

Cursive T

Cursive U

Cursive W

Cursive X

Cursive Y

Cursive Z

Facts & Opinions \*

What If Story Starter: Dorothy and The Mad Hatter
What If Story Starter: Blackbeard and Captain Hook
Make It Happen!
Learn About Your State

Certificate of Completion
Answer Sheets

\* Has an Answer Sheet


Want more workbooks? Join Education.com Plus to save time and money. http://www.education.com/education-plus/

#### **Cursive A**

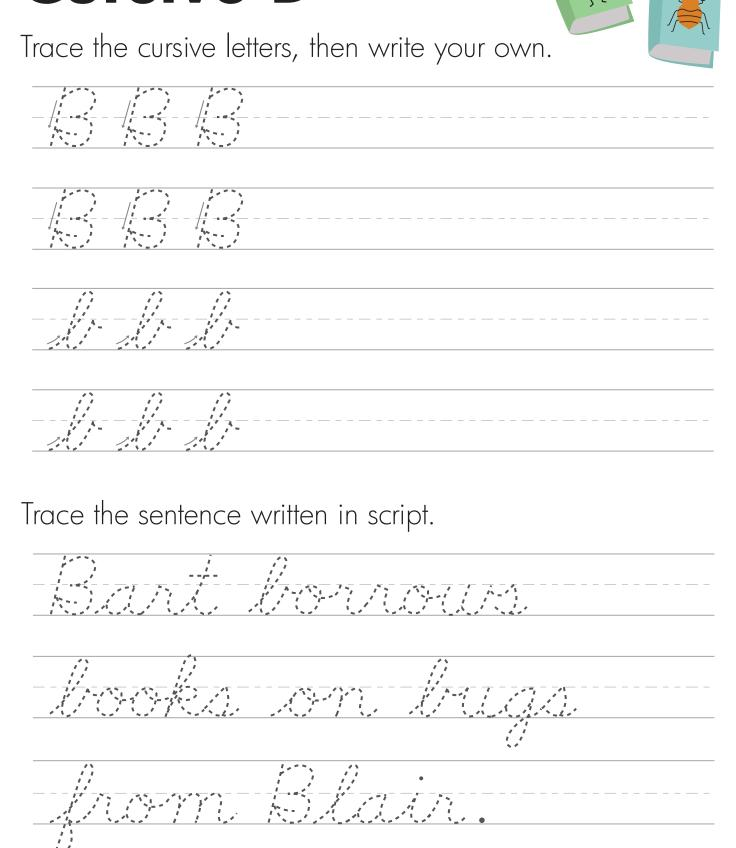


Trace the cursive letters, then write your own.







#### **Cursive B**




### **Cursive C**



## **Cursive D**




#### **Cursive E**



Trace the cursive letters, then write your own.







#### **Cursive F**



Trace the cursive letters, then write your own.






## G is for Giraffe



Trace the cursive letters, then write your own.




Trace the sentence written in script, then write your own.




#### **Cursive H**



Trace the cursive letters, then write your own.






#### **Cursive** I




Trace the cursive letters, then write your own.






#### **Cursive J**




Trace the cursive letters, then write your own.





#### **Cursive K**




#### **Cursive L**

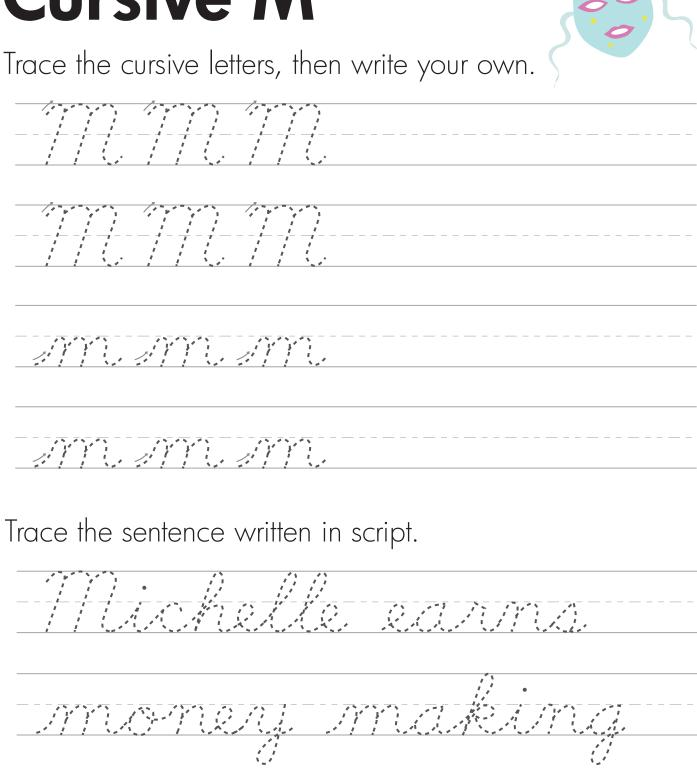


Trace the cursive letters, then write your own.






#### **Cursive M**



#### **Cursive N**

Trace the cursive letters, then write your own. Trace the sentence written in script.

# **Cursive O**



#### **Cursive P**


Trace the cursive letters, then write your own. Trace the sentence written in script.

# Cursive Q

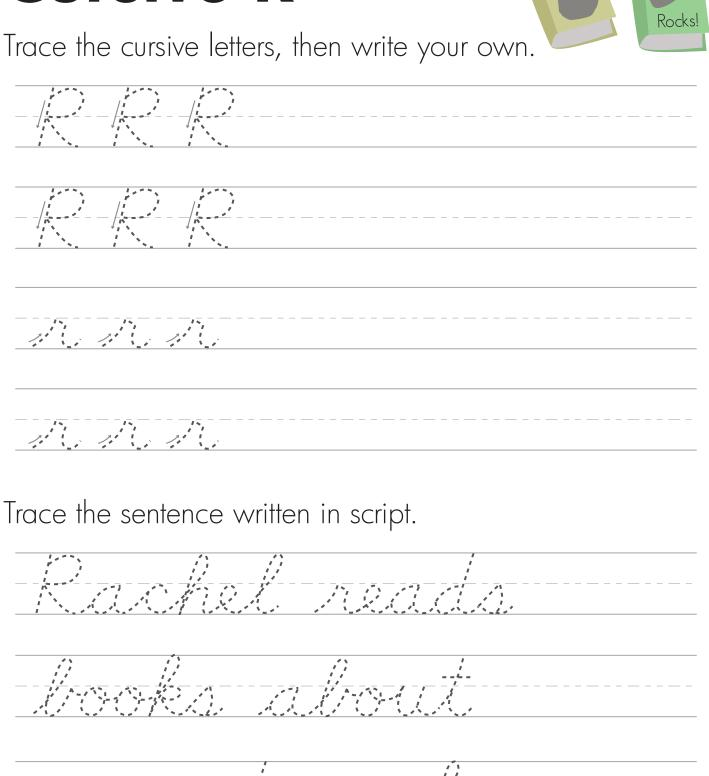


Trace the cursive letters, then write your own.





#### **Cursive R**



ROCKS

#### **Cursive S**




Trace the cursive letters, then write your own.  $\sim$ Trace the sentence written in script.

#### **Cursive T**




Trace the cursive letters, then write your own.







#### **Cursive U**



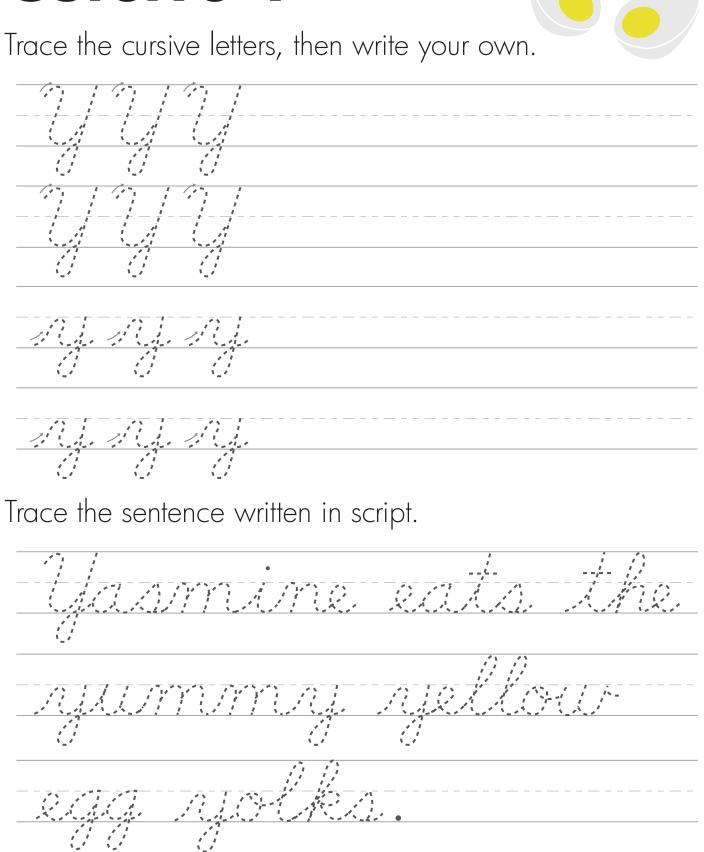
### **Cursive W**



#### **Cursive X**



### **Cursive Y**




#### Cursive Z



Trace the cursive letters, then write your own.







FACTS COPINIONS

"Mystery novels are the most exciting books to read!"

Frank and Opie are two friends who tend to speak in different manners. Frank is objective and just states the facts. Opie is subjective and speaks his opinion. Read the following statements carefully and determine whether Frank or Opie said them. Write an "F" or an "O" for fact or opinion on the lines next to each statement.

▶ On page 2, practice writing some of your own facts and opinions.

Frank

"My new backpack cost me only \$35.29."

"Montana is the most beautiful state to visit during the summer."

> . "The Giant Panda is on the endangered species list."

"The Wildcats are going to win the championship this year."

. "Van Gogh is the most talented artist who ever lived."

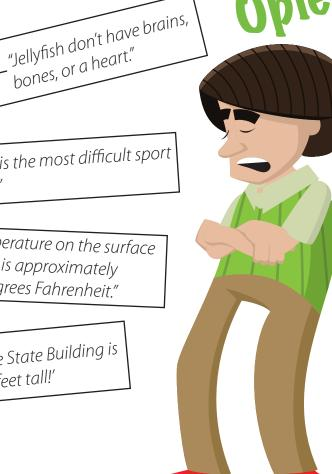
"Surfing is the most difficult sport

bones, or a heart."


"The temperature on the surface of the sun is approximately 11,000 degrees Fahrenheit."

"The Empire State Building is over 1,200 feet tall!'


to learn."







What would happen if Dorothy from The Wizard of Oz went to a tea party with the Mad Hatter from Alice in Wonderland?



What would happen if the notorious Captain Blackbeard met the cruel Captain Hook	<b>&lt;</b> ?
	-
	=
	**********

### Make It Happen!

**Persuasive writing**ries to convince the reader to agree with an opinion or point of view.

There are three main elements to a persuasive paragraph:

- 1. topic sentence a sentence that states the opinion
- 2. supporting details details or facts that support the opinion
- 3. **conclusion** a sentence that restates the opinion

Choose an opinion to support or oppose and write your own persuasive paragrap.h

Gum should be allowed in school.

Red is the best color in the world.



Wearing mismatched socks is perfectly acceptable.



Use some persuasive vocabulary from the word box to answer the questions on the topic you chose.

incredible	amazing	certainly	only
definitely	exceptional	must	important

Write your opinion on the topic.
List some details or facts that support your opinion. Make sure to include details or facts that will really help convince the reader to agree with you!
Restate your opinion, but state it in a different way.

On another sheet of paper, use the information from above and organize it into your own persuasive paragraph.

#### PAGE 2

#### **Learn About Your State**

Learn about your state by researching answers to the questions below.


1. What state do you live in? Can you locate it on the map below?





- 2. What is the official bird of your state?
- 3. What is the official fish of your state?
- 4. What is the weather like in your state? Is it hot, cold, rainy, humid, dry?
- 5. What are some popluar landmarks or monuments located in your state? Which ones have you visited?
- 6. Does your state have any state parks or reserves? List the ones that are close to your house.





- 8. What is the capital city of your state?
- 9. Who is the current governor of your state?
- 10. How many representatives does your state have in the House of Representatives in Washington, D.C.?
- 11. When was your state accepted into the Union?
- 12. What is the population of your state?
- 13. Are there any manufactured or agricultural items your state is known for? List them below.



#### **Answer Sheets**

#### **Penmanship Practice: Cursive**

Facts & Opinions

#### Answer Sheet

